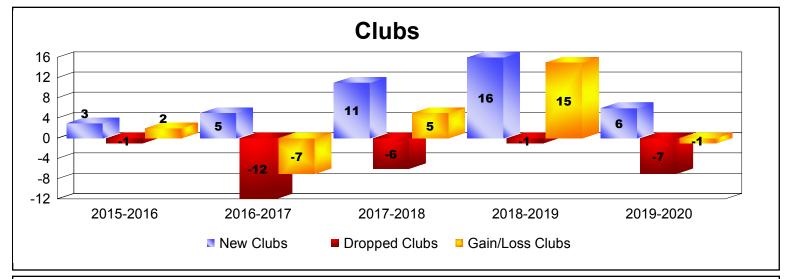
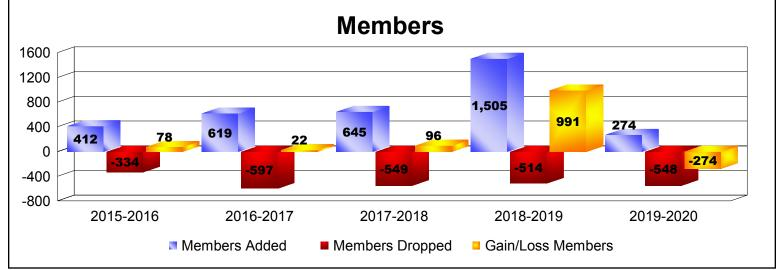
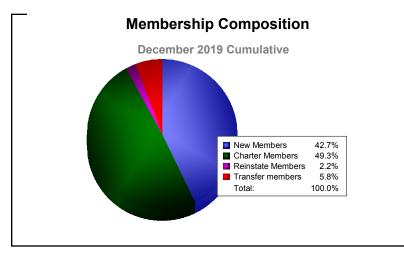
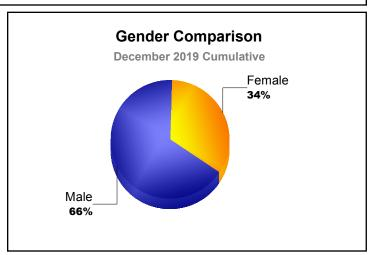
District 322 B1 As of December 2019 Cumulative

Year	New Clubs	Dropped Clubs	Gain/ Loss Clubs	New Members	Charter Members	Reinstate Members	Transfer Members	Total Member Added	Total Members Dropped	Gain/ Loss Members
2015-2016	3	-1	2	316	67	28	1	412	-334	78
2016-2017	5	-12	-7	448	142	29	0	619	-597	22
2017-2018	11	-6	5	391	236	18	0	645	-549	96
2018-2019	16	-1	15	894	483	63	65	1505	-514	991
2019-2020	6	-7	-1	117	135	6	16	274	-548	-274
Average	8	-5	3	433	213	29	16	691	-508	183









MBR0065 Page 1 of 1 1/6/2020 4:33:11AM